

This file documents the Versatile memory controller. Copyright © 2011 ORSoC Permission is granted to copy, distribute and/or modify this document under the terms of the GNU Free Documentation License, Version 1.2 or any later version published by the Free Software Foundation; with no Invariant Sections, with no Front-Cover Texts, and with no Back-Cover Texts. A copy of the license is included in the section entitled "GNU Free Documentation License". Published by ORSoC

Table of Contents

Diagram 2 pronous design 2 chronous design 2 chronous design with multiple wishbone interfaces 2 SDRAM controller 3 alle defines 3 alle parameters 3 alle IO signals 3 Wishbone signals 3 SDRAM signals 3 System signals 4 SDRAM 16 bit data bus controller 5 machine implementation 5 State - init 5 State - idle 6
ronous design 2 chronous design 2 chronous design with multiple wishbone interfaces 2 SDRAM controller 3 the defines 3 the parameters 3 the IO signals 3 Wishbone signals 3 SDRAM signals 3 System signals 3 System signals 4 SDRAM 16 bit data bus controller 5 machine implementation 5 State - init 5
chronous design 2 chronous design with multiple wishbone interfaces 2 SDRAM controller 3 the defines 3 the parameters 3 the IO signals 3 Wishbone signals 3 SDRAM signals 3 System signals 4 SDRAM 16 bit data bus controller 5 machine implementation 5 State - init 5
chronous design with multiple wishbone interfaces2SDRAM controller3ale defines3ale parameters3ale IO signals3Wishbone signals3SDRAM signals3System signals4SDRAM 16 bit data bus controller5machine implementation5State - init5
SDRAM controller 3 ale defines 3 ale parameters 3 ale IO signals 3 Wishbone signals 3 SDRAM signals 3 System signals 4 SDRAM 16 bit data bus controller 5 machine implementation 5 State - init 5
alle defines 3 alle parameters 3 alle IO signals 3 Wishbone signals 3 SDRAM signals 3 System signals 4 SDRAM 16 bit data bus controller 5 machine implementation 5 State - init 5
alle parameters 3 alle IO signals 3 Wishbone signals 3 SDRAM signals 3 System signals 4 SDRAM 16 bit data bus controller 5 machine implementation 5 State - init 5
alle IO signals3Wishbone signals3SDRAM signals3System signals4SDRAM 16 bit data bus controller5machine implementation5State - init5
Wishbone signals 3 SDRAM signals 3 System signals 4 SDRAM 16 bit data bus controller 5 machine implementation 5 State - init 5
SDRAM signals
System signals 4 SDRAM 16 bit data bus controller 5 machine implementation 5 State - init 5
SDRAM 16 bit data bus controller
machine implementation
State - init
State - idle
State - adr 6
State - pch
State - act
State - rw
ng
Bank/Row activation - tRCD 7 Auto refresh mode 7
Refresh period - tREF
trenesh penod - trenesh penod
ple: Timing setup 9
irements9
neter settings
֝֞֝֞֝֜֝֝֝֝֝֜֝֝֓֓֓֓֓֓֓֓֓֓֓֓֓֓֓֓֓֓֓֓֓֓֓֓֓

1 Introduction

This design implements a versatile memory controller. If used in combination with the versitale library, available from OpenCores, different types of system can easily be designed, including use cases where the system bus is in one clock domain and the memory controller in an other.

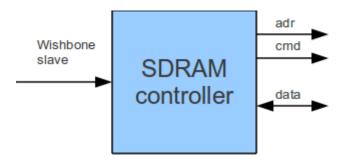
1.1 Dependencies to other IP cores

This design uses the following IP coreas available from OpenCores project verstile library.

- vl_cnt_shreg_ce_clear
- \bullet vl_dff_ce_clear
- vl_cnt_lfsr_zq
- \bullet vl_dff
- \bullet vl_o_dff
- \bullet vl_io_dff_oe

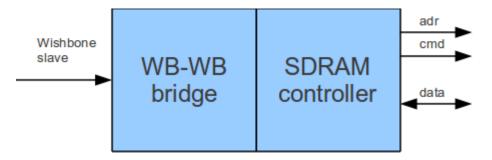
2 Block Diagram

2.1 Synchronous design



Synchronous design where wishbone clock domain is equal to SDRAM and SDRAM controller clock domain.

2.2 Asynchronous design



Asynchronous design where wishbone and SDRAM clock domain are independent. A wishbone rev B3 compatible bridge is available in project versatile_library from OpenCores, http://www.opencores.org.

2.3 Asynchronous design with multiple wishbone interfaces



Asynchronous design where wishbone and SDRAM clock domain are independant. Multiple wishbone port with use of a wishbone arbiter.

3 SDR SDRAM controller

3.1 Module defines

Name	Description
NO_BURST	Define if burst cycles not used
WRAP4	Define to support 4 word wrap burst
WRAP8	Define to support 8 word wrap burst
WRAP16	Define to support 16 word wrap burst

3.2 Module parameters

Name	Default	Description
	value	
ba_size	2	Bank adress vector size
row_size	13	Row adress vector size
col_size	9	Column adress vector size
cl	2	CAS latency

Parameters ba_size, col_size and row_size should be set depending on memory configuration. The following table holds figures for some SDRAM memories.

Manufacturer	Partnumber	ba_size	row_size	$\operatorname{col_size}$	Memory size
Micron	MT48LC4M16	2	12	8	8Mbyte
Micron	MT48LC8M16	2	12	9	16Mbyte
Micron	MT48LC16M16	2	13	9	32Mbyte
Micron	MT48LC32M16	2	13	10	64Mbyte

Parameter cl should be set to either 2 or 3 depending on SDRAM clock.

3.3 Module IO signals

3.3.1 Wishbone signals

Name	Dir	Width	Description
dat_i	I	32	Input data vector
adr_i	I		Adress vector
sel_i	I	4	Byte select signals
bte_i	I	2	Bus tag identifier
we_i	I	1	Write enable
cyc_i	I	1	Active cycle indicator
stb_i	I	1	Strobe
dat_o	O	32	Output data vector
ack_o	O	1	Acknowledge signal

Wishbone signal bte_i is optional and is only used for designs supporting burst transfer.

3.3.2 SDRAM signals

Name	Dir	\mathbf{Width}	Description
ba	O	ba_size	Bank adress vector

a	O	13	Adress vector
cmd	O	3	SDRAM command, ras_n, cas_n, we_n
cke	O	1	Clock enable
cs_n	O	1	Chip select, active low
dqm	O	2	Data mask
dq_i	I	16	Data input vector
dq_o	O	16	Data output vector
dq_oe	O	1	Data output enable

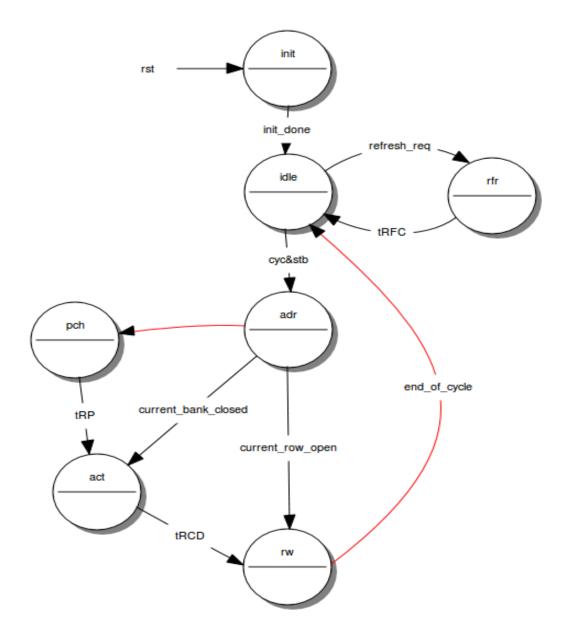
3.3.3 System signals

Name	\mathbf{Dir}	Width	Description
clk	I	1	SDRAM system clock
rst	I	1	Asynchronous reset, active hig

4 SDR SDRAM 16 bit data bus controller

4.1 State machine implementation

Design is based on a state machine as described below.



A counter is incremented on each cycle the state machine reside in any given state. When changing state a counter clear is issued. The counter state vector is used for two things

- controlling outputs, ie defining cmd and other control signals
- to make sure timing requirements are fulfilled, ie define time from precharge to activate

4.1.1 State - init

The init state is responsible to make sure that a proper start-up and initialization of the SDRAM is performed. The following sequence should be applied:

1. assert CKE low

- 2. provide stable clock
- 3. bring CKE high
- 4. perform PRECHARGE ALL command and wait for tRP
- 5. issue AUTO RERFESH and wait for tRFC
- 6. issue AUTO RERFESH and wait for tRFC
- 7. LOAD MODE REGISTER and wait for tMR

After this state machine advances to idle state

4.1.2 State - idle

In state idle implementation awaits two different condition, appearing in order of priority

- 1. refresh request => next state is rfr
- 2. cyc_i & stb_i \Rightarrow next state is adr

4.1.3 State - adr

Depending on status of open bank and open rows choice is taken whether to precharge and activate, activate or go directly to read write state. Reason for this as a separate state is to be able to have comparison result as a registered signal to achive an higher clock frequency.

4.1.4 State - pch

Open row in current bank is deactivated. State machine waits in pch state to fulfill tRP.

4.1.5 State - act

Row in current bank is activated. State machine waits in act state to fulfill tRCD.

4.1.6 State - rw

A two word read or write burst is started. If wishbone cycle is of type burst column will get incremented with possible wrap around and a new burst started for each 32 bit word.

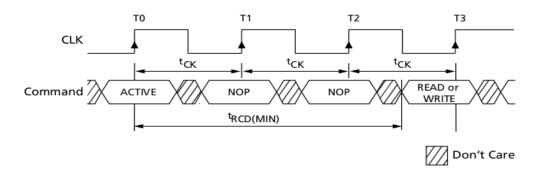
4.2 Timing

The following timing requirements must be fulfilled:

- tMR Load Mode Register period
- tRCD Active to read/write delay
- tRP Precharge command period
- tRFC Auto refresh period
- tREF refresh period

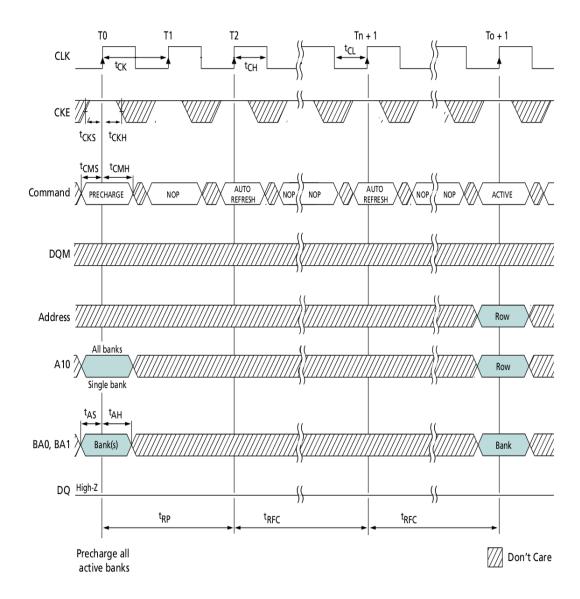
In the SDRAM datasheet the above timing figures will be given in ns and should be converted to number of clock cycles. All of the above timing figures, except tREF, are implemented as parameters in the design and should be set depending on SDRAM figures and actual clock period. All parameters have default values of 2 clock cycles.

4.2.1 Bank/Row activation - tRCD



Minimum time between activation of and read or write command.

4.2.2 Auto refresh mode



Minumum time between precharge and auto refresh and active command.

4.2.3 Refresh period - tREF

The auto refresh period, tREF must be met. During auto refresh an internal address counter is used and adress signals are treated as don't care. During the refresh period each row must be refreshed.

For example consider a SDRAM with tREF = 64 ms and row size of 8K. An auto refresh command should be issued once every 64 ms / 8192 = 7.813 us.

The refresh interval counter is implemented as an LFSR style counter for minimal area and maximum performance. To accurately set the wrap value for this counter use the application VersatileCounter found in the versatile library project at opencores. This program gives the wrap value for a given vector length. Assuming an SDRAM clock frequency of 133 MHz which equals a period time of 7.5 ns we should issue an auto refresh every 7.813 us / 7.5 ns = 1041 cycle. We need a state vector of 11 bits in the counter.

To get the wrap value we use the application

./VersatileCounter.php 11 1041

11111110101

5 Example: Timing setup

5.1 Requirements

SDRAM device to use:

• Micron MT48LC32M16-7E

Parameter	Symbol	\mathbf{Min}	Max	Unit
Auto refresh period	tRFC	66	-	ns
Precharge command period	tRP	15	-	ns
Active to read or write delay	tRCD	15	-	ns
Load mode register command to active	tMRD	2	-	tCK
or refresh				
Refresh periods (8192 rows)	tREF	66	-	${ m ms}$

Intended operating frequency is 75 MHz, tCK = 13.333 ns

5.2 Parameter settings

Symbol	Value
tRFC	5
tRP	2
tRCD	2
tMRD	2

Refresh rate is 66 ms / 8192=8.057 us Number of clock cycles between refresh request 8.057 us / 13.333 ns = 604

To get the wrap value we use the application from Versatile Library ./VersatileCounter.php 10 604 0101001110

6 GNU Free Documentation License

Version 1.2, November 2002

Copyright © 2000,2001,2002 Free Software Foundation, Inc. 51 Franklin St, Fifth Floor, Boston, MA 02110-1301, USA

Everyone is permitted to copy and distribute verbatim copies of this license document, but changing it is not allowed.

0. PREAMBLE

The purpose of this License is to make a manual, textbook, or other functional and useful document free in the sense of freedom: to assure everyone the effective freedom to copy and redistribute it, with or without modifying it, either commercially or noncommercially. Secondarily, this License preserves for the author and publisher a way to get credit for their work, while not being considered responsible for modifications made by others.

This License is a kind of "copyleft", which means that derivative works of the document must themselves be free in the same sense. It complements the GNU General Public License, which is a copyleft license designed for free software.

We have designed this License in order to use it for manuals for free software, because free software needs free documentation: a free program should come with manuals providing the same freedoms that the software does. But this License is not limited to software manuals; it can be used for any textual work, regardless of subject matter or whether it is published as a printed book. We recommend this License principally for works whose purpose is instruction or reference.

1. APPLICABILITY AND DEFINITIONS

This License applies to any manual or other work, in any medium, that contains a notice placed by the copyright holder saying it can be distributed under the terms of this License. Such a notice grants a world-wide, royalty-free license, unlimited in duration, to use that work under the conditions stated herein. The "Document", below, refers to any such manual or work. Any member of the public is a licensee, and is addressed as "you". You accept the license if you copy, modify or distribute the work in a way requiring permission under copyright law.

A "Modified Version" of the Document means any work containing the Document or a portion of it, either copied verbatim, or with modifications and/or translated into another language.

A "Secondary Section" is a named appendix or a front-matter section of the Document that deals exclusively with the relationship of the publishers or authors of the Document to the Document's overall subject (or to related matters) and contains nothing that could fall directly within that overall subject. (Thus, if the Document is in part a textbook of mathematics, a Secondary Section may not explain any mathematics.) The relationship could be a matter of historical connection with the subject or with related matters, or of legal, commercial, philosophical, ethical or political position regarding them.

The "Invariant Sections" are certain Secondary Sections whose titles are designated, as being those of Invariant Sections, in the notice that says that the Document is released under this License. If a section does not fit the above definition of Secondary then it is not allowed to be designated as Invariant. The Document may contain zero Invariant Sections. If the Document does not identify any Invariant Sections then there are none.

The "Cover Texts" are certain short passages of text that are listed, as Front-Cover Texts or Back-Cover Texts, in the notice that says that the Document is released under this License. A Front-Cover Text may be at most 5 words, and a Back-Cover Text may be at most 25 words.

A "Transparent" copy of the Document means a machine-readable copy, represented in a format whose specification is available to the general public, that is suitable for revising the document straightforwardly with generic text editors or (for images composed of pixels) generic paint programs or (for drawings) some widely available drawing editor, and that is suitable for input to text formatters or for automatic translation to a variety of formats suitable for input to text formatters. A copy made in an otherwise Transparent file format whose markup, or absence of markup, has been arranged to thwart or discourage subsequent modification by readers is not Transparent. An image format is not Transparent if used for any substantial amount of text. A copy that is not "Transparent" is called "Opaque".

Examples of suitable formats for Transparent copies include plain ASCII without markup, Texinfo input format, LaTeX input format, SGML or XML using a publicly available DTD, and standard-conforming simple HTML, PostScript or PDF designed for human modification. Examples of transparent image formats include PNG, XCF and JPG. Opaque formats include proprietary formats that can be read and edited only by proprietary word processors, SGML or XML for which the DTD and/or processing tools are not generally available, and the machine-generated HTML, PostScript or PDF produced by some word processors for output purposes only.

The "Title Page" means, for a printed book, the title page itself, plus such following pages as are needed to hold, legibly, the material this License requires to appear in the title page. For works in formats which do not have any title page as such, "Title Page" means the text near the most prominent appearance of the work's title, preceding the beginning of the body of the text.

A section "Entitled XYZ" means a named subunit of the Document whose title either is precisely XYZ or contains XYZ in parentheses following text that translates XYZ in another language. (Here XYZ stands for a specific section name mentioned below, such as "Acknowledgements", "Dedications", "Endorsements", or "History".) To "Preserve the Title" of such a section when you modify the Document means that it remains a section "Entitled XYZ" according to this definition.

The Document may include Warranty Disclaimers next to the notice which states that this License applies to the Document. These Warranty Disclaimers are considered to be included by reference in this License, but only as regards disclaiming warranties: any other implication that these Warranty Disclaimers may have is void and has no effect on the meaning of this License.

2. VERBATIM COPYING

You may copy and distribute the Document in any medium, either commercially or noncommercially, provided that this License, the copyright notices, and the license notice saying this License applies to the Document are reproduced in all copies, and that you add no other conditions whatsoever to those of this License. You may not use technical measures to obstruct or control the reading or further copying of the copies you make or distribute. However, you may accept compensation in exchange for copies. If you distribute a large enough number of copies you must also follow the conditions in section 3.

You may also lend copies, under the same conditions stated above, and you may publicly display copies.

3. COPYING IN QUANTITY

If you publish printed copies (or copies in media that commonly have printed covers) of the Document, numbering more than 100, and the Document's license notice requires Cover Texts, you must enclose the copies in covers that carry, clearly and legibly, all these Cover Texts: Front-Cover Texts on the front cover, and Back-Cover Texts on the back cover. Both covers must also clearly and legibly identify you as the publisher of these copies. The front cover must present the full title with all words of the title equally prominent and visible.

You may add other material on the covers in addition. Copying with changes limited to the covers, as long as they preserve the title of the Document and satisfy these conditions, can be treated as verbatim copying in other respects.

If the required texts for either cover are too voluminous to fit legibly, you should put the first ones listed (as many as fit reasonably) on the actual cover, and continue the rest onto adjacent pages.

If you publish or distribute Opaque copies of the Document numbering more than 100, you must either include a machine-readable Transparent copy along with each Opaque copy, or state in or with each Opaque copy a computer-network location from which the general network-using public has access to download using public-standard network protocols a complete Transparent copy of the Document, free of added material. If you use the latter option, you must take reasonably prudent steps, when you begin distribution of Opaque copies in quantity, to ensure that this Transparent copy will remain thus accessible at the stated location until at least one year after the last time you distribute an Opaque copy (directly or through your agents or retailers) of that edition to the public.

It is requested, but not required, that you contact the authors of the Document well before redistributing any large number of copies, to give them a chance to provide you with an updated version of the Document.

4. MODIFICATIONS

You may copy and distribute a Modified Version of the Document under the conditions of sections 2 and 3 above, provided that you release the Modified Version under precisely this License, with the Modified Version filling the role of the Document, thus licensing distribution and modification of the Modified Version to whoever possesses a copy of it. In addition, you must do these things in the Modified Version:

- A. Use in the Title Page (and on the covers, if any) a title distinct from that of the Document, and from those of previous versions (which should, if there were any, be listed in the History section of the Document). You may use the same title as a previous version if the original publisher of that version gives permission.
- B. List on the Title Page, as authors, one or more persons or entities responsible for authorship of the modifications in the Modified Version, together with at least five of the principal authors of the Document (all of its principal authors, if it has fewer than five), unless they release you from this requirement.
- C. State on the Title page the name of the publisher of the Modified Version, as the publisher.
- D. Preserve all the copyright notices of the Document.
- E. Add an appropriate copyright notice for your modifications adjacent to the other copyright notices.
- F. Include, immediately after the copyright notices, a license notice giving the public permission to use the Modified Version under the terms of this License, in the form shown in the Addendum below.
- G. Preserve in that license notice the full lists of Invariant Sections and required Cover Texts given in the Document's license notice.
- H. Include an unaltered copy of this License.
- I. Preserve the section Entitled "History", Preserve its Title, and add to it an item stating at least the title, year, new authors, and publisher of the Modified Version as given on the Title Page. If there is no section Entitled "History" in the Document, create one stating the title, year, authors, and publisher of the Document as given on its Title Page, then add an item describing the Modified Version as stated in the previous sentence.

- J. Preserve the network location, if any, given in the Document for public access to a Transparent copy of the Document, and likewise the network locations given in the Document for previous versions it was based on. These may be placed in the "History" section. You may omit a network location for a work that was published at least four years before the Document itself, or if the original publisher of the version it refers to gives permission.
- K. For any section Entitled "Acknowledgements" or "Dedications", Preserve the Title of the section, and preserve in the section all the substance and tone of each of the contributor acknowledgements and/or dedications given therein.
- L. Preserve all the Invariant Sections of the Document, unaltered in their text and in their titles. Section numbers or the equivalent are not considered part of the section titles.
- M. Delete any section Entitled "Endorsements". Such a section may not be included in the Modified Version.
- N. Do not retitle any existing section to be Entitled "Endorsements" or to conflict in title with any Invariant Section.
- O. Preserve any Warranty Disclaimers.

If the Modified Version includes new front-matter sections or appendices that qualify as Secondary Sections and contain no material copied from the Document, you may at your option designate some or all of these sections as invariant. To do this, add their titles to the list of Invariant Sections in the Modified Version's license notice. These titles must be distinct from any other section titles.

You may add a section Entitled "Endorsements", provided it contains nothing but endorsements of your Modified Version by various parties—for example, statements of peer review or that the text has been approved by an organization as the authoritative definition of a standard.

You may add a passage of up to five words as a Front-Cover Text, and a passage of up to 25 words as a Back-Cover Text, to the end of the list of Cover Texts in the Modified Version. Only one passage of Front-Cover Text and one of Back-Cover Text may be added by (or through arrangements made by) any one entity. If the Document already includes a cover text for the same cover, previously added by you or by arrangement made by the same entity you are acting on behalf of, you may not add another; but you may replace the old one, on explicit permission from the previous publisher that added the old one.

The author(s) and publisher(s) of the Document do not by this License give permission to use their names for publicity for or to assert or imply endorsement of any Modified Version.

5. COMBINING DOCUMENTS

You may combine the Document with other documents released under this License, under the terms defined in section 4 above for modified versions, provided that you include in the combination all of the Invariant Sections of all of the original documents, unmodified, and list them all as Invariant Sections of your combined work in its license notice, and that you preserve all their Warranty Disclaimers.

The combined work need only contain one copy of this License, and multiple identical Invariant Sections may be replaced with a single copy. If there are multiple Invariant Sections with the same name but different contents, make the title of each such section unique by adding at the end of it, in parentheses, the name of the original author or publisher of that section if known, or else a unique number. Make the same adjustment to the section titles in the list of Invariant Sections in the license notice of the combined work.

In the combination, you must combine any sections Entitled "History" in the various original documents, forming one section Entitled "History"; likewise combine any sections Entitled

"Acknowledgements", and any sections Entitled "Dedications". You must delete all sections Entitled "Endorsements."

6. COLLECTIONS OF DOCUMENTS

You may make a collection consisting of the Document and other documents released under this License, and replace the individual copies of this License in the various documents with a single copy that is included in the collection, provided that you follow the rules of this License for verbatim copying of each of the documents in all other respects.

You may extract a single document from such a collection, and distribute it individually under this License, provided you insert a copy of this License into the extracted document, and follow this License in all other respects regarding verbatim copying of that document.

7. AGGREGATION WITH INDEPENDENT WORKS

A compilation of the Document or its derivatives with other separate and independent documents or works, in or on a volume of a storage or distribution medium, is called an "aggregate" if the copyright resulting from the compilation is not used to limit the legal rights of the compilation's users beyond what the individual works permit. When the Document is included in an aggregate, this License does not apply to the other works in the aggregate which are not themselves derivative works of the Document.

If the Cover Text requirement of section 3 is applicable to these copies of the Document, then if the Document is less than one half of the entire aggregate, the Document's Cover Texts may be placed on covers that bracket the Document within the aggregate, or the electronic equivalent of covers if the Document is in electronic form. Otherwise they must appear on printed covers that bracket the whole aggregate.

8. TRANSLATION

Translation is considered a kind of modification, so you may distribute translations of the Document under the terms of section 4. Replacing Invariant Sections with translations requires special permission from their copyright holders, but you may include translations of some or all Invariant Sections in addition to the original versions of these Invariant Sections. You may include a translation of this License, and all the license notices in the Document, and any Warranty Disclaimers, provided that you also include the original English version of this License and the original versions of those notices and disclaimers. In case of a disagreement between the translation and the original version of this License or a notice or disclaimer, the original version will prevail.

If a section in the Document is Entitled "Acknowledgements", "Dedications", or "History", the requirement (section 4) to Preserve its Title (section 1) will typically require changing the actual title.

9. TERMINATION

You may not copy, modify, sublicense, or distribute the Document except as expressly provided for under this License. Any other attempt to copy, modify, sublicense or distribute the Document is void, and will automatically terminate your rights under this License. However, parties who have received copies, or rights, from you under this License will not have their licenses terminated so long as such parties remain in full compliance.

10. FUTURE REVISIONS OF THIS LICENSE

The Free Software Foundation may publish new, revised versions of the GNU Free Documentation License from time to time. Such new versions will be similar in spirit to the present version, but may differ in detail to address new problems or concerns. See http://www.gnu.org/copyleft/.

Each version of the License is given a distinguishing version number. If the Document specifies that a particular numbered version of this License "or any later version" applies to it, you have the option of following the terms and conditions either of that specified version or of any later version that has been published (not as a draft) by the Free Software Foundation. If the Document does not specify a version number of this License, you may choose any version ever published (not as a draft) by the Free Software Foundation.

ADDENDUM: How to use this License for your documents

To use this License in a document you have written, include a copy of the License in the document and put the following copyright and license notices just after the title page:

Copyright (C) year your name.

Permission is granted to copy, distribute and/or modify this document under the terms of the GNU Free Documentation License, Version 1.2 or any later version published by the Free Software Foundation; with no Invariant Sections, no Front-Cover Texts, and no Back-Cover Texts. A copy of the license is included in the section entitled ''GNU Free Documentation License''.

If you have Invariant Sections, Front-Cover Texts and Back-Cover Texts, replace the "with...Texts." line with this:

with the Invariant Sections being list their titles, with the Front-Cover Texts being list, and with the Back-Cover Texts being list.

If you have Invariant Sections without Cover Texts, or some other combination of the three, merge those two alternatives to suit the situation.

If your document contains nontrivial examples of program code, we recommend releasing these examples in parallel under your choice of free software license, such as the GNU General Public License, to permit their use in free software.

\mathbf{Index}

${f B}$ Block diagram	${f L}$ license for Versatile memory controller	10
${f I}$ Introduction to this Versatile memory controller 1	SDR SDRAM 16 bit data bus controller	. 5